AGENDA

1108th MEETING OF THE BOARD OF TRUSTEES OF THE ALAMEDA COUNTY MOSQUITO ABATEMENT DISTRICT <u>DECEMBER 14TH, 2022</u>

TIME: PLACE:	5:00 P.M. Hybrid Meeting of the Board of Trustees Physically held at the Office of the District 23187 Connecticut Street, Hayward, CA 94545 and Teleconferencing at <u>https://us02web.zoom.us/j/85196102244</u> see below for additional details.
TRUSTEES:	Subru Bhat, President, City of Union City Victor Aguilar, Vice-President, City of San Leandro Cathy Roache, Secretary, County-at-Large Tyler Savage, City of Alameda Preston Jordan, City of Albany P. Robert Beatty, City of Berkeley Shawn Kumagai, City of Dublin Courtney Welch, City of Emeryville George Young, City of Fremont Elisa Márquez, City of Fremont Elisa Márquez, City of Hayward Steven Cox, City of Livermore Eric Hentschke, City of Newark Jan O. Washburn, City of Oakland Hope Salzer, City of Pleasanton

- 1. Call to order.
- 2. Roll call.
- 3. President Bhat invites any member of the public to speak at this time on any issue relevant to the district (each individual is limited to three minutes).
- 4. Approval of the minutes of the 1107th Regular Meeting held November 9th, 2022 (**Board action required**).
- 5. Ad-Hoc Nominating Committee nominates a slate of 2023 District Officers for Board approval (Board action required)
- 6. Financial Reports as of November 30th, 2022: (Information only).
 - a. Check Register
 - b. Income Statement
 - a. Investments, reserves, and cash report
 - b. Balance Sheet
- 7. Presentation of the Monthly Staff Report (Information only).
- 8. Presentation of the Manager's Report (Information only).
 - a. Staff Anniversaries
 - b. CDPH Weekly Arbovirus report
 - c. Upcoming council presentations: Alameda-1/3/23, Livermore-1/23/23
 - d. Operation staff personnel update
 - e. Training due: AB 1825: Kumagai

- 9. Board President asks for reports on conferences and seminars attended by Trustees.
- 10. Board President asks for announcements from members of the Board.
- 11. Board President asks trustees for items to be added to the agenda for the next Board meeting.
- 12. Adjournment.

ANYONE ATTENDING THE MEETING MAY SPEAK ON ANY AGENDA ITEM AT THEIR REQUEST.

Please Note: Board Meetings are accessible to people with disabilities and others who need assistance. Individuals who need special assistance or a disability-related modification or accommodation (including auxiliary aids or services) to observe and/or participate in this meeting and access meeting-related materials should contact Ryan Clausnitzer at least 48 hours before the meeting at 510-783-7744 or <u>acmad@mosquitoes.org</u>.

IMPORANT NOTICE REGARDING MEETING PARTICIPATION:

All members of the public seeking to observe and/or to address the local legislative body may participate in the meeting by attending in person at the address listed above, telephonically, or otherwise electronically in the manner described below.

HOW TO OBSERVE THE MEETING:

In Person: Attend in person at the Office of the District located at 23187 Connecticut Street, Hayward, CA 94545. **Telephone**: Listen to the meeting live by calling Zoom at **(669) 900-6833** Enter the **Meeting ID#** 851 9610 2244 followed by the pound (#) key.

Computer: Watch the live streaming of the meeting from a computer by navigating to <u>https://us02web.zoom.us/j/85196102244</u>

Mobile: Log in through the Zoom mobile app on a smartphone and enter Meeting ID# 851 9610 2244

HOW TO SUBMIT PUBLIC COMMENTS:

Before the Meeting: Please email your comments to <u>acmad@mosquitoes.org</u>, write "Public Comment" in the subject line. In the body of the email, include the agenda item number <u>and</u> title, as well as your comments. If you would like your comment to be read aloud at the meeting (not to exceed three minutes at staff's cadence), prominently write "Read Aloud at Meeting" at the top of the email. All comments received <u>before 12:00 PM the day of the meeting</u> will be included as an agenda supplement on the District's website under the relevant meeting date and provided to the Trustees at the meeting. Comments received after this time will not be read aloud but will be added to the record after the meeting.

During the Meeting: The Board President or designee will announce the opportunity to make public comments. Speakers will be asked to provide their name and city of residence, although providing this is not required for participation. Each speaker will be afforded up to 3 minutes to speak unless another time is specified. Speakers should remain silent and/or will be muted until their opportunity to provide public comment.

In Person: Members of the public may raise their hand and wait to be recognized by the Board President or designee. **Telephone**: Press star (*)9, which will alert staff that you have a comment to provide.

Computer or Mobile: Use the "raise hand" feature to alert staff that you have a comment to provide.

PUBLIC RECORDS:

Public records that relate to any item on the open session agenda for a meeting are available for public inspection. Those records that are distributed after the agenda posting deadline for the meeting are available for public inspection at the same time they are distributed to all or a majority of the members of the Board. The Board has designated the District's website located at https://www.mosquitoes.org/board-of-trustees-regular-meetings as the place for making those public records available for inspection. The documents may also be obtained by emailing acmad@mosquitoes.org.

MINUTES

1107th MEETING OF THE BOARD OF TRUSTEES OF THE ALAMEDA COUNTY MOSQUITO ABATEMENT DISTRICT

November 9th, 2022

TIME: PLACE:	5:00 P.M. Hybrid Meeting of the Board of Trustees Physically held at the Office of the District 23187 Connecticut Street, Hayward, CA 94545 and Teleconferencing at https://us02web.zoom.us/j/85813339830
TRUSTEES:	Subru Bhat, President, City of Union City Victor Aguilar, Vice-President, City of San Leandro Cathy Roache, Secretary, County-at-Large Tyler Savage, City of Alameda Preston Jordan, City of Albany P. Robert Beatty, City of Berkeley Shawn Kumagai, City of Dublin Courtney Welch, City of Emeryville George Young, City of Fremont Elisa Márquez, City of Hayward Steven Cox, City of Livermore Eric Hentschke, City of Newark Jan O. Washburn, City of Oakland Hope Salzer, City of Pledmont Julie Testa, City of Pleasanton

- 1. Board Vice-President Aguilar called the regularly scheduled board meeting to order at 5:03 P.M.
- 2. Board Vice-President Aguilar along with Trustees Hentschke and Roache were present inperson at the district. Trustees Savage, Jordan, Kumagai, Jordan, Márquez, Cox, and Testa were present on the Zoom conference. Trustees Beatty and Salzer logged into the Zoom meeting at 5:05 and 5:07 P.M., respectively. Trustees Bhat, Welch, Young, and Washburn were absent.
- 3. Board President Bhat invited members of the public to speak on any issue relevant to the district. Information Technology Director Robert Ferdan was present for technical support and Vector Scientist Dereje Alemayehu was present for item #8. Matt Smith from PFM was on the Zoom conference for item #7. No public comments were submitted.
- Approval of the minutes of the 1106th meeting held October 12th, 2022. Motion: Secretary Hentschke moved to approve the minutes Second: Trustee Márquez Vote: motion carries: unanimous.
- 5. Second reading of revisions to ACMAD policy

Discussion: Secretary Roache asked what dates mark the ACMAD fiscal year (July 1st-June 30th).
 Motion: Secretary Roache moved to approve revisions to ACMAD policy.
 Second: Trustee Jordan
 Vote: motion carries: unanimous.

- Appointment of an ad-hoc committee to nominate candidates for 2023 Board offices Motion: Secretary Roache moved to accept Trustees Beatty and Márquez as members of the ad-hoc committee Second: Trustee Márquez Vote: motion carries: unanimous
- 7. Presentation by Matt Smith, CFA Senior Managing Consultant at PFM Asset Management LLC.

Discussion: Trustee Jordan complimented Matt on the presentation and asked if the fund is actively managed (yes) and for clarification on the treasury yield curve slide. Trustee Savage asked if there is truly a 30-35% chance of recessing (likely a 60% chance). Trustee Salzer asked for clarification on the management fees (30-33 basis points which is the market rate) and why so much of the fund is allocated to fixed income (long-term projections with a targeted return). Vice-President Aguilar asked what the expected cap on interest rates is (5.25% is expected).

- 8. Presentation by Dereje Alemayehu, Vector Scientist, on his trip to the Pan African Mosquito Control Association's Annual Conference on September 26th-28th in Kigali, Rwanda **Discussion:** Trustee Hentschke asked if each African country has mosquito control districts (barely any control in Africa with instead a focus on research). Trustee Salzer asked what has been the results of the tractor projects (less time spent on labor, but this was in an unrelated church-sponsored project in Ethiopia, no mosquito-related project exists yet—this was an initial pitch), would the wealth generated by a tractor be distributed from farmers to workers (as subsistence family farmers, there are no employees, only families working plus the project is not yet launched for Mosquito control yet), and how does malaria's mortality compare to other causes of death for African children (malaria is a leading cause of death for children in Africa, like access to clean water and nutrition, as noted). Trustee Márquez complimented Dereje on the contribution he is making to the global mosquito control industry as a representative of ACMAD.
- Financial Reports as of October 31, 2022.
 Discussion: The General Manager presented the Financial Reports.
- 10. Presentation of the Monthly Staff Report. **Discussion:** The General Manager gave the monthly Staff Report.
- 11. Presentation of the Manager's Report.

Discussion:

The General Manager presented the Manager's Report and fielded the following questions. Trustee Cox asked if a Trustee could attend a meeting remotely during the non-emergency phase by posting the location at a public building, like a library (yes). Trustee Hentschke suggested revising the organization chart to read 1 trustee from each 14 cities rather than 14 trustees from each city (yes).

- 12. Board Vice-President Aguilar asked for reports on conferences and seminars attended by Trustees. Trustee Hentschke mentioned that HASPA should meet prior the next regular ACMAD Board meeting.
- 13. Board Vice-President Aguilar asked for announcements from the Board, there were none.
- 14. Board President Bhat asked trustees for items to be added to the agenda for the next Board meeting. The General Manager mentioned that after the Trustee open house, the meeting will review the audit and board officers for 2023.
- 15. The meeting adjourned at 6:36 P.M.

Respectfully submitted,

Approved as written and/or corrected at the 1108th meeting of the Board of Trustees held December 14th, 2022 Cathy Roache, Secretary BOARD OF TRUSTEES

Subru Bhat, President BOARD OF TRUSTEES

Alameda County Mosquito Abatement Dist. Check Register For the Period From Nov 1, 2022 to Nov 15, 2022

Filter Criteria includes: Report order is by Date.

Check #	Date	Payee	Amount
3381	11/15/22	Airgas	494.43
3382	11/15/22	Alameda County LAFCO	514.00
3383	11/15/22	Alco Sheet Metal and Heating, Inc.	175.00
3384	11/15/22	Alemayehu, Dereje	102.49
3385	11/15/22	BARTKIEWICZ, KRONICK & SHANAHAN	160.00
3386	11/15/22	Bay Alarm	801.71
3387	11/15/22	Cintas	467.49
3388	11/15/22	Coverall North America, Inc.	495.00
3389	11/15/22	Element One Architecture	3,757.50
3390	11/15/22	Hentschke, Eric Armin	100.00
3391	11/15/22	Leading Edge Associate, Inc.	13,500.00
3392	11/15/22	PFM Asset Management LLC	1,508.48
3393	11/15/22	PG&E	96.76
3394	11/15/22	Testa, Julie	100.00
3395	11/15/22	UC Davis AR Lockbox	504.00
3396	11/15/22	U.S Bank Corporate Payment System	12,668.34
3397	11/15/22	Voya Institutional Trust Company	181.43
3398	11/15/22	Waste Management of Alameda County	297.04
ACH	11/15/22	Alameda County Mosquito Abatement Dist (Payroll)	85,789.76
ACH	11/15/22	Aguilar, Victor	100.00
ACH	11/15/22	Beatty, Robert .P	100.00
ACH	11/15/22	CalPERS Retirement	16,173.79
ACH	11/15/22	CalPERS 457	7,179.42
ACH	11/15/22	Cox, Steven	100.00
ACH	11/15/22	Jordan, Preston	100.00
ACH	11/15/22	Kumagai, Shawn	100.00
ACH	11/15/22	Marquez, Elisa	100.00
ACH	11/15/22	Roache, Cathy J Pinkerton.	100.00
ACH	11/15/22	Salzer, Hope	100.00
ACH	11/15/22	Savage, Tyler	100.00
		Total Expenditures - November 15, 2022	145,966.64

Alameda County Mosquito Abatement Dist. Check Register For the Period From Nov 16, 2022 to Nov 30, 2022

Filter Criteria includes: Report order is by Date.

Check #	Date	Payee	Amount
3399	11/29/22	Airgas	477.83
3400	11/29/22	AT&T	83.83
3401	11/29/22	Bay Alarm	1,603.42
3402	11/29/22	Branan, Tom	164.00
3403	11/29/22	CarQuest	212.98
3404	11/29/22	Cintas	402.44
3405	11/29/22	Delta Dental	4,679.81
3406	11/29/22	Grainger	295.94
3407	11/29/22	Hayward Water System	505.68
3408	11/29/22	Leading Edge Associate, Inc.	7,410.00
3409	11/29/22	PG&E	307.14
3410	11/29/22	Rusmisel, Benjamin	110.00
3411	11/29/22	The Hartford	214.38
3412	11/29/22	Verizon	1,004.47
3413	11/29/22	Voya Institutional Trust Company	181.43
3414	11/29/22	VSP	639.42
3415	11/29/22	Washburn, Jan	1,862.16
3416	11/29/22	Waste Management of Alameda County	297.04
3417	11/29/22	WEX Bank	5,154.85
ACH	11/29/22	Alameda County Mosquito Abatement Dist (Payroll)	84,566.98
ACH	11/29/22	CalPERS Health	38,775.33
ACH	11/29/22	CalPERS Retirement	15,455.98
ACH	11/29/22	CalPERS 457	7,179.42
		Total Expenditures - November 30, 2022	171,584.53

Alameda County Mosquito Abatement District Income Statement November 30, 2022. (5 of 12 mth, 42%)

							Y	ear to Date			Actual vs
REVENUES	Α	ctual 2020/21	Α	ctual 2021/22	Cur	rent Month		2022/23	В	udget 2022/23	Budget
Total Revenue	\$	5,150,753.15	\$	5,386,808.18	\$	781.98	\$	529,703.81	\$	4,900,658.00	11%

	1						١	ear to Date		Actual vs
EXPENDITURES	Α	ctual 2020/21	Ac	ctual 2021/22 ¹	Cu	rrent Month ²		2022/23	Budget 2022/23	Budget
Salaries	\$	2,029,103.97	\$	2,129,077.24	\$	195,554.04	\$	996,865.21	\$2,371,703	42%
CalPERS Retirement	\$	423,110.21	\$	471,085.19	\$	18,234.13	\$	397,265.74	\$534,559	74%
Medicare & Social Security	\$	27,866.82	\$	30,025.60	\$	2,920.04	\$	16,023.42	\$38,763	41%
Fringe Benefits	\$	502,898.39	\$	484,487.10	\$	44,472.94	\$	264,717.56	\$564,969	47%
Total Salaries, Retirement, & Benefits	\$	2,982,979.39	\$	3,114,675.13		\$261,181		\$1,674,872	\$3,509,994	48%
Clothing and personal supplies (purchased)	\$	4,859.20	\$	7,881.80	\$	508.13	\$	2,094.18	\$9,000	23%
Laundry service and supplies (rented)	\$	9,124.98	\$	10,417.41	\$	869.93	\$	5,078.48	\$13,000	39%
Utilities	\$	15,421.56	\$	18,134.35	\$	1,503.66	\$	3,878.93	\$21,700	18%
Communications-IT	\$	71,771.02	\$	74,950.03	\$	22,771.66	\$	48,148.56	\$107,400	45%
Maintenance: structures & improvements	\$	20,261.51	\$	26,671.36	\$	1,609.00	\$	3,998.67	\$30,000	13%
Maintenance of equipment	\$	22,290.34	\$	25,354.56	\$	212.98	\$	15,415.92	\$30,000	51%
Transportation, travel, training, & board	\$	74,653.03	\$	120,418.29	\$	10,483.81	\$	51,197.46	\$119,840	43%
Professional services	\$	91,622.03	\$	97,726.00	\$	2,364.98	\$	46,369.04	\$152,200	30%
Memberships, dues, & subscriptions	\$	22,906.45	\$	25,103.23	\$	675.00	\$	20,928.94	\$37,000	57%
Insurance - (VCJPA, UAS)	\$	141,650.37	\$	160,932.64	\$	-	\$	177,227.16	\$179,436	99%
Community education	\$	26,317.23	\$	26,225.45	\$	953.03	\$	13,177.75	\$55,000	24%
Operations	\$	223,362.22	\$	182,575.57	\$	167.77	\$	31,842.27	\$227,500	14%
Household expenses	\$	15,882.05	\$	25,388.02	\$	2,900.13	\$	7,897.55	\$19,950	40%
Office expenses	\$	9,747.67	\$	7,002.84	\$	60.90	\$	1,858.12	\$12,000	15%
Laboratory supplies	\$	64,135.55	\$	82,354.03	\$	7,900.05	\$	54,219.07	\$132,500	41%
Small tools and instruments	\$	2,189.34	\$	1,963.31	\$	235.69	\$	378.11	\$3,000	13%
Total Staff Budget	\$	816,194.55	\$	893,098.89	\$	53,216.72	\$	483,710.21	\$1,149,526	42%
Total Operating Expenditures	\$	3,799,173.94	\$	4,007,774.02	\$	314,397.87	\$	2,158,582.14	\$4,659,520	46%

1 - As of June 30, 2021. Unaudited.

2 - Total Operating Expenditures in current month may not match the check register due to accounts receivable and petty cash transactions.

Alameda County Mosquito Abatement District Investment, Reserves, and Cash Balance Report November 30, 2022. (5 of 12 mth, 42%)

		Beginning	Deposits	Withdrawls	Earnings ¹	Ending
Account # Inv	estment Accounts	Balance	-			Balance
1004 LAIF		\$ 1,191,385.10	\$ -	\$ (142,000.00)	\$ -	\$ 1,049,385.10
1005 OPEB Fund		\$ 4,201,004.39	\$ -	\$ -	\$ 227,655.59	\$ 4,428,659.98
1006 VCJPA Member Co	ntingency ²	\$ 351,141.00	\$ -	\$ -	\$ (9,155.00)	\$ 341,986.00
1008 CAMP: Repair and I	Replace	\$ 2,648,878.89	\$ -	\$ -	\$ 8,501.16	\$ 2,657,380.05
1010 CAMP: Operating R	eserve	\$ 1,965,348.68	\$ -	\$ -	\$ 6,307.48	\$ 1,971,656.16
1011 CAMP: Capital Rese	erve Fund	\$ 372,723.68	\$ -	\$ -	\$ 1,196.20	\$ 373,919.88
1012 PARS: Pension Stal	bilization ³	\$ 1,960,914.19	\$ -	\$ -	\$ 23,759.38	\$ 1,984,673.57
1013 California CLASS: F	Public Health Emergency Fund	\$ 531,355.19	\$ -	\$ -	\$ 1,662.87	\$ 533,018.06
Total		\$ 13,222,751.12	\$ -	\$ (142,000.00)	\$ 259,927.68	\$ 13,340,678.80
		Beginning				Ending
	Cash Accounts	Balance		Withdrawls	Activity	Balance
1001 Bank of America (Pa	ayroll Account) *	\$ 156,555.82		-	-	\$ 69,897.55
1002 Bank of The West (Transfer Account) *	\$ 370,519.20		-	-	\$ 336,209.07
1003 County Account		\$ 785,311.28		\$ -	\$ 781.98	\$ 786,093.26
1013 Petty Cash		\$ 321.34		\$ -	\$ (32.70)	\$ 288.64
Total		\$ 1,312,707.64		\$ -	\$ 749.28	\$ 1,192,488.52

Earnings are booked as unrealized gains/losses. These earnings would not be recognized as "realized" gains/losses until the accounts are liquidated.
 VCJPA Member Contingency balance is as of September 30, 2022.
 PARS - Pension Stabilization balance is as of November 30, 2022.

Alameda County Mosquito Abatement Balance Sheet Comparison November

11/30/021 11/30/021 11/30/021 Bask of America payoli \$ 15, 15, 44, 427, 11 \$ 9, 46, 45, 33 \$ 107, 277, 49 Bask of America payoli \$ 15, 15, 44, 427, 11 \$ 9, 46, 45, 33 \$ 107, 277, 49 Canary Mark 10, 49, 355, 10 24, 45, 95, 65 24, 45, 95, 65 24, 45, 95, 65 Canary Mark 10, 49, 355, 10 21, 49, 552, 12 1, 75, 466, 65 17, 75, 466, 65 CAMP - Repart and Repine 26, 27, 380, 05 13, 35, 55, 53 1, 41, 44, 45, 33 1, 99, 335, 66 CAMP - Optical Repark 10, 71, 656, 16 1, 42, 453, 33 1, 99, 335, 66 1, 75, 23, 96, 75, 76 CAMP - Optical Repark 10, 17, 22, 65, 61 1, 42, 453, 51, 00 1, 75, 23, 96, 75, 78 CAMP - Optical Repark 10, 11, 72, 20, 56 1, 20, 20, 56 1, 20, 20, 56 Califormic LASSS Public Health Emergency Fand 34, 35 1, 20, 20, 56 1, 20, 20, 57, 57, 50, 57, 20, 57, 20, 57, 50, 57, 57, 50, 57, 57, 50, 57, 57, 50, 57, 57, 50, 57, 57, 50, 57, 57, 50, 57, 57, 50, 57, 57, 50, 57, 57, 50, 57, 57, 50, 57, 57, 50, 57, 57, 50, 57, 57, 50, 57, 57, 50, 57, 50, 57, 57, 57, 50, 57, 50, 57, 50, 57,	ASSETS			
Bask of America poyed \$ 144.47211 \$ 94.400.53 \$ 107.277.49 Bask of the Werk 23.387.95 248.500.64 741.702.37 717.606.64 Can's with LAF 1.049.385.10 2.149.553.21 1.17.661.08 VCIPN-Member Contingency 3.41.966.00 373.765.00 137.858.00 CAMP - Repart Reparcy 2.667.360.05 133.555.53 1.040.484.83 CAMP - Operating Reserve 1.971.656.16 1.944.743.73 1.341.395.66 CAMP - Operating Reserve 1.971.656.16 1.944.743.73 1.341.395.66 CAMP - Operating Reserve 1.971.656.16 1.944.743.73 1.341.395.66 CAMP - Operating Reserve Tand 3.301.86.6 - - Accounts Receivable 3.341.85 1.026.16 - Party cash 2.864.41 3.060.64 - - Care Dar - sequenteet 1.824.515.66 1.249.250.00 - - Care Dar - sequenteet 1.252.516.6 2.492.197.70 2.4695.648.00 Other Assets 1.225.311.00 2.522.763.00		11/30/2022	11/30/2021	11/30/2020
Index of the Ware 20,357.95 248,559.05 294,109.96 Convery 786,093.20 71,710.66.40 71,70.66.40 Cash with LAF 1.099,385.10 2,144,955.12 1.17,610.85 CIRD-Member Contingency 341,966.00 737,526.30 735,585.30 1.055,556.32 1.049,484.83 CAMP - Popting Reserve 1.971,656.16 1.944,737.53 1.043,235.56 1.044,237.53 1.043,235.56 CAMP - Copting Reserve 1.971,656.16 1.944,737.53 1.045,235.56 1.043,237.56 1.043,237.56 1.043,237.56 1.043,237.56 1.043,237.56 1.043,237.56 1.043,237.56 1.026,16 -	Current Assets			
County 1 786,093,26 741,703.37 717,066.4 Cab with LAF 1.049,355.10 2.249,552.12 1.176,610.85 VCIPA-Member Contingency 341,986.00 373,765.00 135,851.00 CAMP - Public Health Energency ¹ - 526,333.13 1525,967.23 CAMP - Operating Reserve 1.911,656.16 1.944,745.78 1.944,395.60 CAMP - Operating Reserve 1.911,656.16 1.944,745.78 1.943,395.60 CAMP - Operating Reserve 1.911,656.16 1.944,745.78 1.943,395.60 CAMP - Operating Reserve 1.914,677.57 1.847,800.00 1.9225.05 Califernia CLASS: Public Health Energency Fund 533,018.06 - - Accounts Receivable 104,117,220.13 9.313,365.12 7933,071.33 Property and Equipment (1.594,225.00) (1.694,225.00) (1.494,065.00) Acc Darr, stark improv (2.204,642.00) (2.494,253.00) (2.495,256.00) Carmettion in progress 1.927,51.80 2.492,2137.70 2.400,51.80 Carmettion in progress 1.924,51.66 1.760,859.00 1.1751,859.	Bank of America payroll	\$ 154,427.11	\$ 94,403.53	\$ 107,277.49
Cash with LAF 1,049,383:10 2,149,552:12 1,176,610.85 VCIPA-Member Contingency 341,986,00 373,756,00 373,858,00 CAMP - Paptia and Replace 2,657,380,05 1,355,556,32 1,040,484,83 CAMP - Paptia Reserve 1,971,656,16 1,941,734,73 1,043,336,60 CAMP - Copical Reserve Fuel 373,719,98 30,003,60 39,007,80 CAMP - Copical Reserve Fuel 330,186,60 - - Cascurus Reserve Fuel 330,086,60 - - Cascurus Reserve Fuel 330,086,60 - - Cascurus Reserve Fuel 330,086,60 - - Asc Dep - copilapsent (1,594,225,00) (1,594,225,00) (1,499,685,00 Asc Dep - copilapsent 1,824,515,66 1,709,859,00 1,713,899,00 Structure/Improvement 1,824,515,66 1,499,623,00 (1,499,668,00 Land 61,406,00 61,406,00 61,406,00 61,406,00 Total Current Asets 1,225,311,00 2,522,763,00 1,823,556,00 Total Asets \$ <	Bank of the West	263,857.95	248,559.05	294,109.96
VCPA-Member Configuency 341,986.00 373,755.00 375,885.00 CAMP - Repair al Repairs 2.657,380.05 1.355,556.22 1.1404,448.83 CAMP - Operating Reserve 1 1.971,656.16 1.944,745.75 1.943,956.66 CAMP - Operating Reserve 1 373,193.81 3.003,60 3.907,80 PARS 1.864,673.57 1.026.16 - - Accounts Reserve 1 333,018.66 - - - Accounts Reservable 333,018.66 - - - - Petry each 2.88.64 36.06.41 407.78 - - Property and Equipment (1.594,252.00) (2.694,652.00) (2.694,652.00) (2.694,652.00) - - Constraint Reserves 1.824,515.66 1.7078,950.00 1.518.900 - - - Ace Dep - sett, and any operation in progress 3.757.50 - - - - - - - - - - - - - - - - - <t< td=""><td>County</td><td>786,093.26</td><td>741,762.37</td><td>717,606.64</td></t<>	County	786,093.26	741,762.37	717,606.64
CAMP - Repair and Rephae" 2,657,380.05 1,355,556.32 1,040,481.8 CAMP - Papir Radis Energency1	Cash with LAIF	1,049,385.10	2,149,552.12	1,176,610.85
CAMP - Dublic Health Emergency ¹ - 52,033.15 925,967.6 CAMP - Operating Reserve 1,971,656.16 1,944,757.8 1,943,355.66 CAMP - Operating Reserve 1,971,656.16 1,944,757.87 1,943,355.66 CAMP - Operating Reserve 1,971,656.16 1,944,757.77 1,847,830.00 1,352,235.65 CAMP - Capital Reserve Fund 333,018.06 - - - - Accounts Reservable 333,018.06 - - - - - Accounts Reservable 333,018.06 - <t< td=""><td>VCJPA- Member Contingency</td><td>341,986.00</td><td>373,765.00</td><td>375,883.00</td></t<>	VCJPA- Member Contingency	341,986.00	373,765.00	375,883.00
CAMP - Dublic Health Emergency ¹ - 52,033.15 925,967.6 CAMP - Operating Reserve 1,971,656.16 1,944,757.8 1,943,355.66 CAMP - Operating Reserve 1,971,656.16 1,944,757.87 1,943,355.66 CAMP - Operating Reserve 1,971,656.16 1,944,757.77 1,847,830.00 1,352,235.65 CAMP - Capital Reserve Fund 333,018.06 - - - - Accounts Reservable 333,018.06 - - - - - Accounts Reservable 333,018.06 - <t< td=""><td></td><td></td><td></td><td></td></t<>				
CAMP - Openting Reserve 1.971,056.16 1.944,745.78 1.943,395.66 CAMP - Openting Reserve Fund 373.919.88 300.03.60 990.788.0 CARS - Capital Reserve Fund 533,018.06 - - Caster of the function of the second secon		-		
CAMP - Capital Reserve Fund 173.919.88 30,003.60 99,078.80 California CLASS: Public Health Emergency Fund 533.018.06 1.347,350.00 1.752,250.56 California CLASS: Public Health Emergency Fund 533.018.06 Accounts Receivable 238.64 Total Current Assets 10.117.220.13 9.313.863.12 7.993,071.33 Property and Equipment Ace Dep - sequipment Ace Dep - sequipment Ace Dep - sequipment Construction in progress Construction in progress California Current Liabilities Aceounts possible \$ Total Corrent Liabilitities		1 971 656 16		
PARs 1.984/073.57 1.847,850.00 1.752,250.5 California CLASS: Public Health Emergency Fund 533,355 1.026,16 - Accounts Receivable 288,64 306,04 405,78 Total Current Assets 10,117,220,13 9,313,863,12 7,993,071,33 Property and Equipment (1.594,225,00) (1.594,225,00) (1.479,068,00) Ace Dep - equipment (1.254,255,00) (2.604,632,00) (2.604,632,00) (2.604,632,00) Construction in progress 3,77,50 - - - - Structure/improvement 4,299,729,70 4,760,618,00 - 61,406,00 - 61,406,00 - 61,406,00 - 61,406,00 - 61,406,00 - 61,406,00 - 1.823,556,00 1.823,556,00 1.823,556,00 - 1.823,556,00 - 1.823,556,00 - 1.823,556,00 - 1.823,556,00 - 1.823,556,00 - 1.823,556,00 - 1.823,556,00 - 1.823,556,00 - 1.823,556,00 - 1.823,556,00	* -			
California CLASS: Public Health Emergency Fund 533.018.06 - - Accounts Receivable 288.64 306.04 405.78 Petry cack 288.64 306.04 405.78 Total Current Assets 10.117.220.13 9.313.863.12 7.993.071.33 Property and Equipment (1.594.255.00) (2.694.632.00) (2.646.632.00) (2.445.256.70.0) Ace Dep - ratic improv (2.264.632.00) (2.694.632.00) (2.495.567.00) (2.495.567.00) Califormin rotegress 3.757.50 - - - - Fupipment 1.825.556.66 1.769.759.00 1.751.859.00 1.751.859.00 1.751.859.00 Structure Timpovement 4.799.729.70 4.799.729.70 4.790.618.00 - Land 61.406.00 61.406.00 61.406.00 - 1.823.556.00 Total Property and Equipment 2.490.551.86 2.432.137.70 2.609.548.00 - Total Assets 1.225.311.00 2.522.763.00 1.823.556.00 - Total Assets 1.225.311.00 2.522.763.00	*			
Accounts Receivable 334.35 1,026.16 - Petry cash 288.64 306.04 405.78 Total Current Assets 10,117.22.013 9,313.863.12 7,993,071.33 Property and Equipment (1.594.225.00) (1.594.225.00) (1.479.068.00) Ace Dep -signipment (1.594.250.00) (2,604.632.00) (2,485.267.00) Construction in progress 3,757.50 1.769,859.00 1.751.859.00 Structure/improvement 4,799,729.70 4,760.618.00 61,406.00 61,406.00 Land 61,406.00 61,406.00 61,406.00 61,406.00 1.823,556.00 Other Assets 1,225,311.00 2,522,763.00 1.823,556.00 1.823,556.00 Total Assets 1,225,311.00 2,522,763.00 1.823,556.00 1.823,556.00 LIABILITIES AND CAPITAL Current Liabilities 5 12,426,4763.82 5 12,426,475.33 Current Liabilities 8 90,334.85 \$ 150,197.53 \$ 12,92,17.83 Accounts payable \$ 90,334.85 \$				-
Percy cash 288.64 306.04 405.78 Total Current Assets 10,117.20,13 9,313.863.12 7,993.071.33 Property and Equipment (1,594.225.00) (1,594.225.00) (2,485.267.00) Ace Dep - equipment (1,594.225.00) (2,468.267.00) (2,485.267.00) Construction inprovement 1,824.515.66 1,769.859.00 1,751.859.00 Equipment 1,824.515.66 1,769.739.70 4,799.729.70 Arton property and Equipment 2,490.551.86 2,432,137.70 2,609.548.00 Total Oroperty and Equipment 2,490.551.86 2,432,137.70 2,609.548.00 Other Assets 1,225,311.00 2,522,763.00 1.823,556.00 Total Other Assets 1,225,311.00 2,522,763.00 1.823,556.00 Total Assets \$ 13,333,082.99 \$ 14,268,763.82 \$ 12,426,175,33 Accounts payable \$ 99,334.85 \$ 150,197,53 \$ 12,9217.83 Accounts payable \$ 99,334.85 \$ 150,197,53 \$ 12,9217.83 Accounts payable \$ 99,334.85 \$ 150,197,53 \$ 12,9217.83			1 026 16	
Total Current Assets 10,117,220.13 9,313,863.12 7,993,071.33 Property and Equipment Ace Dep - strut & improv (2,604,632.00) (1,594,225.00) (1,479,068.00) Ace Dep - strut & improv (2,604,632.00) (2,604,632.00) (2,485,267.00) Construction in progress 3,757.50 - - - Equipment 1,324,515.66 1,769,859.00 1,751,859.00 - Structure/improvement 4,799,729.70 4,790,618.00 - 61,406.00 - 61,406.00 - 61,406.00 - 61,406.00 - 61,406.00 - 61,406.00 - 61,406.00 - 1,823,556.00 - 1,823,556.00 - 1,823,556.00 - 1,823,556.00 - 1,823,556.00 - 1,823,556.00 - 1,823,556.00 - 1,823,556.00 - 1,823,556.00 - 1,823,556.00 - 1,823,556.00 - 1,823,556.00 - 1,823,556.00 - 1,823,556.00 - 1,823,556.00 - 1,823,556.00 - 1,823,556.00 <td></td> <td></td> <td></td> <td>405.78</td>				405.78
Property and Equipment Acc Dep - equipment (1,594,225.00) (1,479,068.00) Acc Dep - stra & improv (2,604,632.00) (2,604,632.00) (2,485,267.00) Equipment 1,824,515.66 1,769,859.00 1,751,859.00 Structure?improvement 4,799,729.70 4,709,729.70 4,760,618.00 Land 61,406.00 61,406.00 61,406.00 61,406.00 Total Property and Equipment 2,490,551.86 2,432,137.70 2,609,548.00 Other Assets 1,225,311.00 2,522,763.00 1,823,556.00 Total Other Assets 1,225,311.00 2,522,763.00 1,823,556.00 Total Other Assets 1,225,311.00 2,522,763.00 1,823,556.00 Total Other Assets 5 9,334,85 5 150,197.53 5 12,426,175.33 LLABILITIES AND CAPITAL Z 200,209,26 200,209,26 200,209,26 200,209,26 200,209,26 200,209,26 29,664.00 23,663.00 23,663.00 23,663.00 23,775.54.00 3,277,554.00 3,277,554.00 3,277,554.00 3,277,554.00 3,277,5	reny cash	288.04	500.04	403.78
Ace Dep - equipment $(1.594,225.00)$ $(1.974,225.00)$ $(2.479,068.00)$ Ace Dep - struk improv $(2.604,632.00)$ $(2.604,632.00)$ $(2.485,267,00)$ Construction in progress $3.757.50$ 1 1 Equipment $1.824,515.66$ $1.709,929,70$ $4.799,729,70$ $4.760,618.00$ Structure/improvement $4.799,729,70$ $4.799,729,70$ $4.760,618.00$ Total Property and Equipment $2.490,551.86$ $2.432,137,70$ $2.609,548.00$ Other Assets $1.225,311.00$ $2.522,763.00$ $1.823,556.00$ Total Other Assets $1.225,311.00$ $2.522,763.00$ $1.823,556.00$ Total Assets $1.225,311.00$ $2.522,763.00$ $1.823,556.00$ Total Other Assets $1.225,311.00$ $2.522,763.00$ $1.823,556.00$ Total Assets $1.225,311.00$ $2.522,763.00$ $1.823,556.00$ Current Liabilities $2.00,290.26$ 5 $12.426,763.82$ 5 $12.426,763.82$ 5 $12.92,17.83$ Ace ounts payable 5 $9.9334.85$ 5 $10.046,869.00$ $208,602.00$ $228,602.00$ $228,602.00$ <td>Total Current Assets</td> <td>10,117,220.13</td> <td>9,313,863.12</td> <td>7,993,071.33</td>	Total Current Assets	10,117,220.13	9,313,863.12	7,993,071.33
Acc Dep - stru & improv $(2,604,632.00)$ $(2,604,632.00)$ $(2,485,267.00)$ Construction in progress $3,757.50$ Equipment $1,823,4515.66$ $1,769,859.00$ $1,751,859.00$ Structure/improvement $4,799,729.70$ $4,799,729.70$ $4,760,618.00$ Land $61,406.00$ $61,406.00$ $61,406.00$ Other Assets $2,490,551.86$ $2,432,137.70$ $2,609,548.00$ Other Assets $2,522,763.00$ $1.823,556.00$ Total Other Assets $1,225,311.00$ $2,522,763.00$ $1.823,556.00$ Total Assets 5 $13,833,082.99$ $$$$ $14,268,763.82$ $$$$ $12,426,175.33$ LIABILITIES AND CAPITAL Current Liabilities $$$$ $99,334.85$ $$$$ $150,197,53$ $$$$ $12,92,17.83$ Accounts payable $$$$ $99,334.85$ $$$$ $150,197,53$ $$$$ $12,92,17.83$ Accounts payable $$$$ $99,334.85$ $$$$ $150,197,53$ $$$$ $12,92,17.83$ Def intilow pen defe GASB 68	Property and Equipment			
Construction in progress $3,757.50$. . . Equipment $1,824,515.66$ $1,769,859.00$ $1,751,859.00$ Structure/improvement $4,799,729.70$ $44,769,729.70$ $47,760,618.00$ Land $61,406.00$ $61,406.00$ $61,406.00$ $61,406.00$ Total Property and Equipment $2,490,551.86$ $2,432,137.70$ $2.609,548.00$ Other Assets $1.225,311.00$ $2.522,763.00$ $1.823,556.00$ Total Other Assets $1.225,311.00$ $2.522,763.00$ $1.823,556.00$ LABILITIES AND CAPITAL Designation $20,020.26$ $20,020.26$ Current Liabilities $2.99,334.85$ 5 $150,197.53$ 5 $129,217.83$ Accounts payable 5 $99,334.85$ 5 $150,197.53$ 5 $129,217.83$ Def inflow ren cont GASB 68 $(208,602.00$ $208,602.$		(1,594,225.00)	(1,594,225.00)	(1,479,068.00)
Construction in progress $3,757.50$. . . Equipment $1,824,515.66$ $1,769,859.00$ $1,751,859.00$ Structure/improvement $4,799,729.70$ $44,769,729.70$ $47,760,618.00$ Land $61,406.00$ $61,406.00$ $61,406.00$ $61,406.00$ Total Property and Equipment $2,490,551.86$ $2,432,137.70$ $2.609,548.00$ Other Assets $1.225,311.00$ $2.522,763.00$ $1.823,556.00$ Total Other Assets $1.225,311.00$ $2.522,763.00$ $1.823,556.00$ LABILITIES AND CAPITAL Designation $20,020.26$ $20,020.26$ Current Liabilities $2.99,334.85$ 5 $150,197.53$ 5 $129,217.83$ Accounts payable 5 $99,334.85$ 5 $150,197.53$ 5 $129,217.83$ Def inflow ren cont GASB 68 $(208,602.00$ $208,602.$	Acc Dep - stru & improv	(2,604,632.00)	(2,604,632.00)	(2,485,267.00)
Equipment 1.824.515.66 1.769.859.00 1.751.859.00 Structure/improvement 4.799.729.70 4.760.618.00 4.760.618.00 Land 61.406.00 61.406.00 61.406.00 61.406.00 Total Property and Equipment 2.490,551.86 2.432,137.70 2,609,548.00 Other Assets 1.225,311.00 2.522,763.00 1.823,556.00 Total Other Assets 1.225,311.00 2.522,763.00 1.823,556.00 Total Other Assets 1.225,311.00 2.522,763.00 1.823,556.00 Total Assets 5 1.3833,082.99 5 1.4268,763.82 5 12,426,175.33 Current Liabilities Accounts payable 5 99,334.85 5 150,197.53 5 12,92,17.83 Accounts payable 5 99,334.85 5 150,197.53 5 129,217.83 Def inflow - 75 1.046,369,00 1.254,695.00 931,786.00 931,786.00 Def inflow pen defer GASB 68 208,602.00 289,664.00 289,664.00 289,664.00 Def inflow pen defar GASB 68		3,757.50	-	-
Structure/improvement 4,799,729,70 4,799,729,70 4,760,618.00 Land 61,406,00 61,406,00 61,406,00 61,406,00 Total Property and Equipment 2,490,551.86 2,432,137.70 2,609,548.00 Other Assets 1,225,311.00 2,522,763.00 1,823,556.00 Total Assets 1,225,311.00 2,522,763.00 1,823,556.00 Total Assets 5 13,833,082.99 5 14,268,763.82 5 12,426,175.33 LLABILITIES AND CAPITAL Current Liabilities 5 99,334.85 \$ 150,197,53 \$ 129,217.83 Ace payroll/vacation 2,01,023.94 208,228.89 200,290.26 201,023.94 208,228.89 200,290.26 Def inflow r-75 1,046,686.00 1,254,695.00 931,786.00 21,71,54.00 3277,554.00 238,664.00 238,664.00 2377,554.00 238,664.00 2377,554.00 2377,554.00 2377,554.00 33,771,978.09 33,771,978.09 33,771,978.09 33,771,978.09 33,771,978.09 33,771,978.09 33,771,978.09 33,771,978.09 3,77		1,824,515.66	1,769,859.00	1,751,859.00
Land 61,406.00 61,406.00 61,406.00 Total Property and Equipment 2,490,551.86 2,432,137.70 2,609,548.00 Other Assets 1,225,311.00 2,522,763.00 1,823,556.00 Total Assets 1,225,311.00 2,522,763.00 1,823,556.00 Total Other Assets 1,225,311.00 2,522,763.00 1,823,556.00 Total Assets 5 1,3833,082.99 5 14,268,763.82 5 1,226,175.33 LABELITIES AND CAPITAL 5 99,334.85 5 150,197.53 5 12,92,17.83 Current Liabilities 75 1,046,869.00 1,254,695.00 931,786.00 208,602.00 208,602.00 228,664.00 228,664.00 238,664.00 232,754.00 3,277,554.00	* *	4,799,729.70		
Other Assets 1,225,311.00 2,522,763.00 1,823,556.00 Total Other Assets 1,225,311.00 2,522,763.00 1,823,556.00 Total Other Assets 1,225,311.00 2,522,763.00 1,823,556.00 Total Assets 5 13,833,082.99 5 14,268,763.82 5 1,2426,175.33 LABILITIES AND CAPITAL Current Liabilities S 99,334.85 S 150,197.53 S 129,217.83 Accounts payable S 99,334.85 S 150,197.53 S 129,217.83 Def inflow -75 1,046,869.00 1,254,695.00 931,786.00 931,786.00 Def inflow pen defer GASB 68 208,602.00 208,602.00 289,664.00 289,664.00 Def outflow pen cont GASB 68 3,603,091.00 3,603,091.00 3,2277,554.00 3,2277,554.00 Total Liabilities S 4,222,509.79 S 4,488,403.42 S 3,771,978.09 Capital Designated fund balances 3,362,131.25 4,451,757.25 4,440,057.25 4,440,057.25 Investitient in general fixe				
Net OPEB Asset 1,225,311.00 2,522,763.00 1,823,556.00 Total Other Assets 1,225,311.00 2,522,763.00 1,823,556.00 Total Assets S 13,833,082.99 S 14,268,763.82 S 12,242,175.33 LLABILITIES AND CAPITAL Current Liabilities S 99,334.85 S 150,197,53 S 12,92,17.83 Accounts payable S 99,334.85 S 150,197,53 S 12,92,17.83 Accounts payable S 99,334.85 S 150,197,53 S 129,217.83 Ace payroll/vacation 201,023.94 208,228.89 200,290.26 Definflow r.75 1,046,869.00 1,254,695.00 288,664.00 Def inflow pen defer GASB 68 (936,411.00) (936,411.00) (1,056,534.00) 3,277,554.00 Total Liabilities S 4,222,509.79 S 4,488,403.42 S 3,771,978.09 Total Liabilities S 7,871,707.15 6,677,881.96 5,296,151.61 Designated fund balances 7,871,707.15 6,677,881.96 <th< td=""><td>Total Property and Equipment</td><td>2,490,551.86</td><td>2,432,137.70</td><td>2,609,548.00</td></th<>	Total Property and Equipment	2,490,551.86	2,432,137.70	2,609,548.00
Net OPEB Asset 1,225,311.00 2,522,763.00 1,823,556.00 Total Other Assets 1,225,311.00 2,522,763.00 1,823,556.00 Total Assets S 13,833,082.99 S 14,268,763.82 S 12,242,175.33 LLABILITIES AND CAPITAL Current Liabilities S 99,334.85 S 150,197,53 S 12,92,17.83 Accounts payable S 99,334.85 S 150,197,53 S 12,92,17.83 Accounts payable S 99,334.85 S 150,197,53 S 129,217.83 Ace payroll/vacation 201,023.94 208,228.89 200,290.26 Definflow r.75 1,046,869.00 1,254,695.00 288,664.00 Def inflow pen defer GASB 68 (936,411.00) (936,411.00) (1,056,534.00) 3,277,554.00 Total Liabilities S 4,222,509.79 S 4,488,403.42 S 3,771,978.09 Total Liabilities S 7,871,707.15 6,677,881.96 5,296,151.61 Designated fund balances 7,871,707.15 6,677,881.96 <th< td=""><td>Other Assets</td><td></td><td></td><td></td></th<>	Other Assets			
Total Other Assets 1,225,311.00 2,522,763.00 1,823,556.00 Total Assets S 13,833,082.99 S 14,268,763.82 S 12,426,175.33 LABILITIES AND CAPITAL Current Liabilities S 19,334.85 S 150,197.53 S 129,217.83 Accounts payable S 99,334.85 S 150,197.53 S 129,217.83 Accounts payable S 99,334.85 S 150,197.53 S 129,217.83 Definflow r75 1,046,869.00 208,228.89 200,290.26 931,786.00 228,664.00 228,664.00 228,664.00 228,664.00 238,664.00 3,603,091.00 3,277,554.00 3,277,554.00 3,277,554.00 3,277,554.00 3,277,554.00 3,277,554.00 3,277,554.00 3,771,978.09 5 4,488,403.42 S 3,771,978.09 5 4,488,403.42 S 3,771,978.09 5 1,082,016.21 3,771,978.09 5 4,488,403.42 S 3,771,978.09 5 4,488,403.42 S 3,771,978.09 5 1,082,011.62		1 225 211 00	2 522 762 00	1 822 556 00
Total Assets § 13,833,082.99 § 14,268,763.82 § 12,426,175.33 LIABILITIES AND CAPITAL Current Liabilities Accounts payable \$ 99,334.85 \$ 150,197.53 \$ 129,217.83 Accounts payable \$ 99,334.85 \$ 150,197.53 \$ 129,217.83 Accounts payable \$ 99,334.85 \$ 120,8228.89 200,290.26 Definflow -75 1,046,869.00 1,254,695.00 9931,786.00 289,664.00 Definflow pen defer GASB 68 208,602.00 208,602.00 289,664.00 289,664.00 Defin of pen cont GASB 68 (936,411.00) (936,411.00) (1,056,534.00) 3,277,554.00 Total Current Liabilities \$ 4,222,509.79 \$ 4,488,403.42 \$ 3,771,978.09 Capital	Net OPEB Asset	1,225,511.00	2,322,763.00	1,823,330.00
LIABILITIES AND CAPITAL Current Liabilities Accounts payable \$ 99,334.85 \$ 150,197.53 \$ 129,217.83 Acc payroll/vacation 201,023.94 208,228.89 200,290.26 Def inflow - 75 1,046,869.00 1,254,695.00 931,786.00 Def inflow pen defer GASB 68 208,602.00 208,602.00 289,664.00 Def outflow pen cont GASB 68 (936,411.00) (936,411.00) (1,056,534.00) Net pension liability GASB 68 3,603,091.00 3,603,091.00 3,277,554.00 Total Current Liabilities \$ 4,222,509.79 \$ 4,488,403.42 \$ 3,771,978.09 Capital	Total Other Assets	1,225,311.00	2,522,763.00	1,823,556.00
Current Liabilities \$ 99,334.85 \$ 150,197.53 \$ 129,217.83 Accounts payable \$ 01,023.94 208,228.89 200,290.26 Def inflow r75 1,046,869.00 1,254,695.00 931,786.00 Def inflow pen defer GASB 68 208,602.00 208,602.00 298,664.00 Def inflow pen cont GASB 68 (936,411.00) (1,056,534.00) 3,277,554.00 Net pension liability GASB 68 3,603,091.00 3,603,091.00 3,277,554.00 Total Current Liabilities \$ 4,222,509.79 \$ 4,488,403.42 \$ 3,771,978.09 Capital	Total Assets	\$ 13,833,082.99	\$ 14,268,763.82	<u>\$ 12,426,175.33</u>
Accounts payable \$ 99,334.85 \$ 150,197.53 \$ 129,217.83 Acc payroll/vacation 201,023.94 208,228.89 200,290.26 Def inflow - 75 1,046,869.00 1,254,695.00 931,786.00 Def inflow pen defer GASB 68 208,602.00 208,602.00 289,664.00 Defer outflow pen cont GASB 68 (936,411.00) (936,411.00) (1,056,534.00) Net pension liability GASB 68 3,603,091.00 3,603,091.00 3,277,554.00 Total Current Liabilities \$ 4,222,509.79 \$ 4,488,403.42 \$ 3,771,978.09 Capital Designated fund balances 3,362,131.25 4,451,757.25 4,440,057.25 Investment in general fixed as 7,871,707.15 6,677,881.96 5,296,151.61 Net Income (1,623,265.20) (1,349,278.81) (1,082,011.62) Total Capital 9,610,573.20 9,780,360.40 8,654,197.24	LIABILITIES AND CAPITAL			
Accounts payable \$ 99,334.85 \$ 150,197.53 \$ 129,217.83 Acc payroll/vacation 201,023.94 208,228.89 200,290.26 Def inflow - 75 1,046,869.00 1,254,695.00 931,786.00 Def inflow pen defer GASB 68 208,602.00 208,602.00 289,664.00 Defer outflow pen cont GASB 68 (936,411.00) (936,411.00) (1,056,534.00) Net pension liability GASB 68 3,603,091.00 3,603,091.00 3,277,554.00 Total Current Liabilities \$ 4,222,509.79 \$ 4,488,403.42 \$ 3,771,978.09 Capital Designated fund balances 3,362,131.25 4,451,757.25 4,440,057.25 Investment in general fixed as 7,871,707.15 6,677,881.96 5,296,151.61 Net Income (1,623,265.20) (1,349,278.81) (1,082,011.62) Total Capital 9,610,573.20 9,780,360.40 8,654,197.24	Current Liabilities			
Acc parell/vacation 201,023.94 208,228.89 200,290.26 Def inflow - 75 1,046,869.00 1,254,695.00 931,786.00 Def inflow pen defer GASB 68 208,602.00 208,602.00 289,664.00 Defer outflow pen cont GASB 68 (936,411.00) (936,411.00) (1,056,534.00) Net pension liability GASB 68 3,603,091.00 3,603,091.00 3,277,554.00 Total Current Liabilities \$ 4,222,509.79 \$ 4,488,403.42 \$ 3,771,978.09 Capital 20esignated fund balances 3,362,131.25 4,451,757.25 4,440,057.25 Investment in general fixed as 7,871,707.15 6,677,881.96 5,296,151.61 Net Income (1,623,265.20) (1,349,278.81) (1,082,011.62) Total Capital 9,610,573.20 9,780,360.40 8,654,197.24		\$ 99.334.85	\$ 150,197,53	\$ 129,217,83
Def inflow - 75 1,046,869.00 1,254,695.00 931,786.00 Def inflow pen defer GASB 68 208,602.00 208,602.00 289,664.00 Defer outflow pen cont GASB 68 (936,411.00) (936,411.00) (1,056,534.00) Net pension liability GASB 68 3,603,091.00 3,603,091.00 3,277,554.00 Total Current Liabilities \$ 4,222,509.79 \$ 4,488,403.42 \$ 3,771,978.09 Total Liabilities 4,222,509.79 \$ 4,488,403.42 \$ 3,771,978.09 Capital Designated fund balances 3,362,131.25 4,451,757.25 4,440,057.25 Investment in general fixed as 7,871,707.15 6,677,881.96 5,296,151.61 (1,082,011.62) Total Capital 9,610,573.20 9,780,360.40 8,654,197.24 3,654,197.24				
Def inflow pen defer GASB 68 208,602.00 208,602.00 289,664.00 Defer outflow pen cont GASB 68 (936,411.00) (936,411.00) (1,056,534.00) Net pension liability GASB 68 3,603,091.00 3,603,091.00 3,277,554.00 Total Current Liabilities \$ 4,222,509.79 \$ 4,488,403.42 \$ 3,771,978.09 Total Liabilities 4,222,509.79 \$ 4,488,403.42 \$ 3,771,978.09 Capital Designated fund balances 3,362,131.25 4,451,757.25 4,440,057.25 Investment in general fixed as 7,871,707.15 6,677,881.96 5,296,151.61 Net Income (1,623,265.20) (1,349,278.81) (1,082,011.62) Total Capital 9,610,573.20 9,780,360.40 8,654,197.24				
Defer outflow pen cont GASB 68 (936,411.00) (936,411.00) (1,056,534.00) Net pension liability GASB 68 3,603,091.00 3,603,091.00 3,277,554.00 Total Current Liabilities \$ 4,222,509.79 \$ 4,488,403.42 \$ 3,771,978.09 Total Liabilities 4,222,509.79 \$ 4,488,403.42 \$ 3,771,978.09 Capital 9 3,362,131.25 4,451,757.25 4,440,057.25 Investment in general fixed as 7,871,707.15 6,677,881.96 5,296,151.61 Net Income (1,623,265.20) (1,349,278.81) (1,082,011.62) Total Capital 9,610,573.20 9,780,360.40 8,654,197.24				
Net pension liability GASB 68 3,603,091.00 3,603,091.00 3,277,554.00 Total Current Liabilities \$ 4,222,509.79 \$ 4,488,403.42 \$ 3,771,978.09 Total Liabilities 4,222,509.79 \$ 4,488,403.42 \$ 3,771,978.09 Capital 3,362,131.25 4,451,757.25 4,440,057.25 Investment in general fixed as 7,871,707.15 6,677,881.96 5,296,151.61 Net Income (1,623,265.20) (1,349,278.81) (1,082,011.62) Total Capital 9,610,573.20 9,780,360.40 8,654,197.24	*			
Total Current Liabilities \$ 4,222,509.79 \$ 4,488,403.42 \$ 3,771,978.09 Total Liabilities 4,222,509.79 4,488,403.42 \$ 3,771,978.09 Capital 3,362,131.25 4,451,757.25 4,440,057.25 Designated fund balances 3,362,131.25 4,451,757.25 4,440,057.25 Investment in general fixed as 7,871,707.15 6,677,881.96 5,296,151.61 Net Income (1,623,265.20) 9,780,360.40 8,654,197.24	-			
Total Liabilities 4,222,509.79 4,488,403.42 3,771,978.09 Capital Designated fund balances 3,362,131.25 4,451,757.25 4,440,057.25 Investment in general fixed as 7,871,707.15 6,677,881.96 5,296,151.61 Net Income (1,623,265.20) (1,349,278.81) (1,082,011.62) Total Capital 9,610,573.20 9,780,360.40 8,654,197.24	Net pension natinty OASD 00	5,005,071.00	5,005,071.00	3,277,334.00
Capital Designated fund balances 3,362,131.25 4,451,757.25 4,440,057.25 Investment in general fixed as 7,871,707.15 6,677,881.96 5,296,151.61 Net Income (1,623,265.20) (1,349,278.81) (1,082,011.62) Total Capital 9,610,573.20 9,780,360.40 8,654,197.24	Total Current Liabilities	\$ 4,222,509.79	\$ 4,488,403.42	\$ 3,771,978.09
Designated fund balances 3,362,131.25 4,451,757.25 4,440,057.25 Investment in general fixed as 7,871,707.15 6,677,881.96 5,296,151.61 Net Income (1,623,265.20) (1,349,278.81) (1,082,011.62) Total Capital 9,610,573.20 9,780,360.40 8,654,197.24	Total Liabilities	4,222,509.79	4,488,403.42	3,771,978.09
Designated fund balances 3,362,131.25 4,451,757.25 4,440,057.25 Investment in general fixed as 7,871,707.15 6,677,881.96 5,296,151.61 Net Income (1,623,265.20) (1,349,278.81) (1,082,011.62) Total Capital 9,610,573.20 9,780,360.40 8,654,197.24	Capital			
Investment in general fixed as 7,871,707.15 6,677,881.96 5,296,151.61 Net Income (1,623,265.20) (1,349,278.81) (1,082,011.62) Total Capital 9,610,573.20 9,780,360.40 8,654,197.24	*	3,362.131.25	4.451.757.25	4.440.057.25
Net Income (1,623,265.20) (1,349,278.81) (1,082,011.62) Total Capital 9,610,573.20 9,780,360.40 8,654,197.24	6			
Total Capital 9,610,573.20 9,780,360.40 8,654,197.24				
		(1,020,200.20)	(1,2,7,3,2,0,01)	(1,002,011,02)
Total Liabilities & Capital \$ 13,833,082.99 \$ 14,268,763.82 \$ 12,426,175.33	Total Capital	9,610,573.20	9,780,360.40	8,654,197.24
	Total Liabilities & Capital	\$ 13,833,082.99	<u>\$ 14,268,763.82</u>	\$ 12,426,175.33

1 - CAMP: Public Health Emergency Fund was closed September of 2022.



T: (510) 783-7744 F: (510) 783-3903

acmad@mosquitoes.org

MOTHLY STAFF REPORT -1108

Board of Trustees

President Subru Bhat Union City Vice-President Victor Aguilar San Leandro Secretary Cathy Roache County at Large

Tyler Savage Alameda Preston Jordan Albany P. Robert Beatty Berkeley Shawn Kumagai Dublin George Young Fremont **Courtney Welch** Emeryville Elisa Márquez Hayward Steven Cox Livermore Jan O. Washburn Oakland Eric Hentschke Newark Hope Salzer Piedmont Iulie Testa Pleasanton

Ryan Clausnitzer General Manager

OPERATIONS REPORT

Α.

In November, operations staff started finding larvae of two of our four winter mosquito species: *Aedes washinoi* and *Culiseta inornata*. Enough rain fell to begin accumulating water in some of our winter sources. *Ae. washinoi* is closely associated with sources around willow trees. Eggs deposited on soil or leaves during prior seasons hatch as these areas fill with rainwater in the right conditions. This species is typically localized, and adults tend not to travel far from emergence sites. However, they are aggressive day-biting mosquitoes and can cause significant biting issues in these localized areas. Operations staff identify sources that will be conducive to treatments with the ACMAD UAS (drone) and the A-1 Super Duty mist blower as they are typically difficult to access and treat due their location in willow groves. *Cs. inornata* sequester over the summer months and tend to come out to find standing water to deposit eggs when temperatures drop, rain begins to fall, and the photoperiod shifts. The first indication that this species is active is through adult mosquito traps placed by the ACMAD lab. As soon as rainwater accumulates, eggs are deposited on the water surface in rafts, and the larvae hatch. This is one of our largest-sized mosquito species and will readily feed on humans. Operations staff have already begun treating larvae of both species and are expected to continue to do so at least into March.

Eggs of our other two winter mosquito species; *Aedes squamiger* and *Aedes sierrensis* are expected to begin hatching as more rainfall accumulation occurs. Operations staff will be monitoring sources and focusing efforts on these four species for the months to come.

November also saw a significant drop in our spring/summer mosquito species. Very few larvae of our three main *Culex spp.* were collected and treated this past month. The cooler temperatures, rainfall, and photoperiod shift induce females of these species to seek sheltered areas to ride out the winter—only coming out when spring-like conditions return and seek sources to deposit eggs upon. This transition signals a likely close to our 2022 West Nile virus (WNV) season. Only one dead bird was collected in November, and testing by the ACMAD lab indicated that it was WNV negative. There were no WNV positive birds or mosquitoes collected in Alameda County this year.

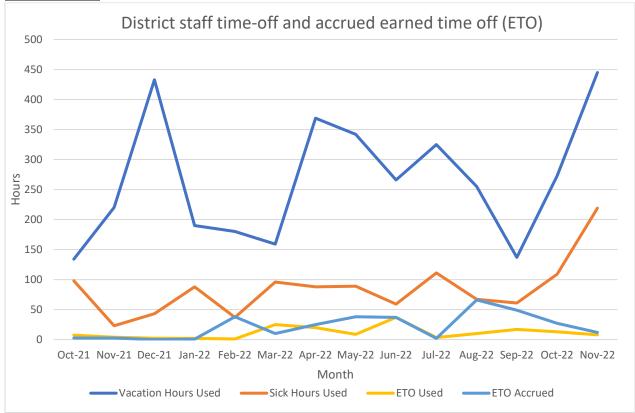
Requests for service from the public received in November were the lowest for the month in well over a decade. Four requests were received for mosquito fish, all for backyard ponds and water gardens. Three requests to "report standing water" were received. One was a homeowner who had a pond that was not conducive for mosquito fish survival, another was to report a neighbor's pool that was not being maintained, and the final request was to report a neighboring property with a significant sewage leak. The pond was treated with a long-term larvicide with recommendations on getting the pond suitable for mosquito fish for long-term control. One request to "report a mosquito problem" was received and upon investigation, it was determined to be caused by a non-mosquito insect. The final request for service was to "report a dead bird" collected by the resident, who during interactions with field operation staff, was also given information about both mosquito biology and WNV.

Field Operations Supervisor Joseph Huston

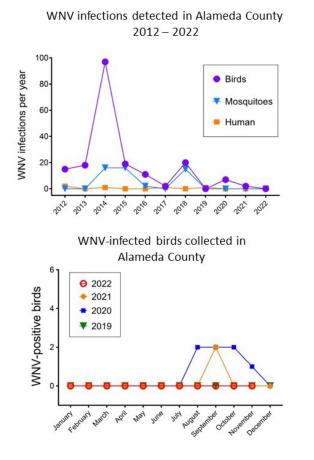
Service Requests November 2022



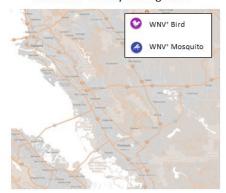
Activity Report



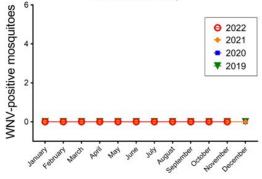
WNV Activity



Locations of WNV-infected mosquitoes and birds in Alameda County during 2022



WNV-infected mosquitoes collected in Alameda County



B. <u>LAB</u>

- Arboviruses. The vector species of mosquito that were collected during the month were tested for the presence of West Nile virus (WNV), Saint Louis encephalitis virus (SLEV) and Western equine encephalitis virus (WEEV) and none were found to be infected with those viruses. Saint Louis encephalitis virus (SLEV) and Western equine encephalitis virus (WEEV) have not been detected in Alameda County during the prior 5 years.
- Cooler temperatures and rainfall limited the utility of placing mosquito traps in the field during November.
- *Native mosquitoes.* 96 CO₂-baited EVS traps were placed during November. A total of 707 adult female mosquitoes were collected, which was 1.5-fold fewer than the prior month. The New Jersey Light Traps were removed from the field during November
- None of the sentinel chicken flocks in Livermore and Newark seroconverted during 2022, indicating that none
 were infected with WNV, SLEV, or WEEV. All sentinel chicken flocks were removed from the monitoring sites
 during November and new flocks will be returned to service during 2023.
- Invasive Aedes species of mosquito (e.g., Aedes aegypti) were not detected in Alameda County during 2022.

LAB FIGURES

The recently updated database that stores mosquito abundance data could not connect to the software in time for publication of this report. We anticipate that the database will be reconnected to the software in time for the next report.

Analysis and report by Eric Haas-Stapleton, PhD, Laboratory Director

C. PUBLIC EDUCATION



Invasive Mosquitoes are in Your Community and We Need Your Help

A new type of mosquito—invasive Aedes—is in your neighborhood, and they like to bite! These mosquitoes are not normally found in California, so they don't thrive in natural areas, but they live and thrive in cities and can be an extreme nuisance. Controlling these mosquitoes will not harm the ecosystem, but WILL help prevent pesky mosquito bites and the possible spread of diseases to people such as Zika, dengue, chikungunya, and yellow fever.

Invasive Aedes mosquitoes live in close proximity to humans, often in people's backyards and patios—areas where mosquito control districts can't easily inspect. **That's where you come ini** Be on the lookout for:

- Small, black mosquitoes with white stripes (about 1/4 inch long)
- Mosquitoes that bite during the day and at night even indoors!
- Mosquito larvae (wigglers) swimming in stagnant water
- Eggs that look like tiny black seeds found on the insides of water containers





Aedes aegypti (fellow Fever Mosquito)



Aedes albopictus (Asian Tiger Mosquito)



Airdini ricitoscriptus (Australian Backyar Mosquito)





Aedes mosquito larvae

Continued



In response to the detection of *Aedes aegpyti* in Santa Clara County, we updated invasive *Aedes* flyers with accurate information and our logo. We sent out a press release to the public and hosted the Health Officer for Alameda County Department of Public Health, Dr. Nicholas Moss on November 30th to learn more about our work.

We attended one event, the A1 Housing Community Fair in Hayward on November 5th at Chabot College



Upcoming Events and Presentations

• There are no events planned for December

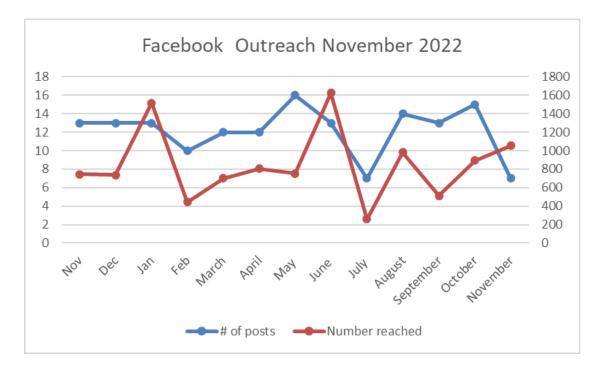
Google Analytics

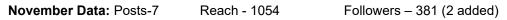
idience Overview 🥏					🗟 SAVE 🕁 EXPO	ORT < SHARE SHARE INS
All Users 100.00% Users	+ Add Segment				Ν	lov 1, 2022 - Nov 30, 202
Dverview						
Users 👻 VS. Select a metric						Hourly Day Week M
Users						
000						
400						/
200						
have	Nov 6 Nov 7 Nov 8 Nov 9 Nov 10	Nov 11 Nov 12 Nov 13 Nov 14 N	ov 15 Nov 16 Nov 17 Nov 18	Nov 19 Nov 20 Nov 21 Nov 22	Nov 23 Nov 24 Nov 25 Nov 26 1	Nov 27 Nov 28 Nov 29 N
					Nov 23 Nov 24 Nov 25 Nov 26 I	
	Sessions	Number of Sessions per User	Pageviews	Pages / Session		
	2,047	Number of Sessions per User	Pageviews	Pages / Session 1.35		
Nov 2 Nov 3 Nov 4 Nov 5 h	2,047	Number of Sessions per User	Pageviews	Pages / Session 1.35		

Figure 1: November website users 2022

Facebook

that."







Top November Facebook Post: A recent write up about Sterilized Insect Technology in Brazil in Wired: "Every time you have a complex problem, you need to expect a complex answer, and mosquito control is a perfect example of

7



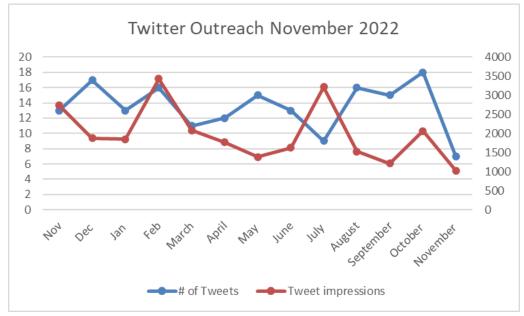
Alameda County Mosquito Abatement District Published by RL Ads **O** · May 31 · **O**

Alameda County Mosquito Abatement District works for you! We provide free services to prevent and address mosquito issues in Alameda County. Learn more at our website, www.mosquitoes.org



Facebook Ad: In June we started a Facebook ad campaign through LocalIQ. The ad above, along with our video ad, received 1.4 million impressions on social media.

<u>Twitter</u>



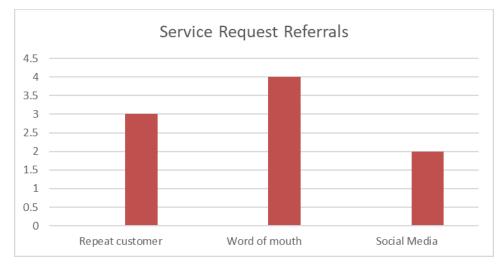
November Data: Posts – 7 Impressions – 1,022 Followers – 793 (1 added)

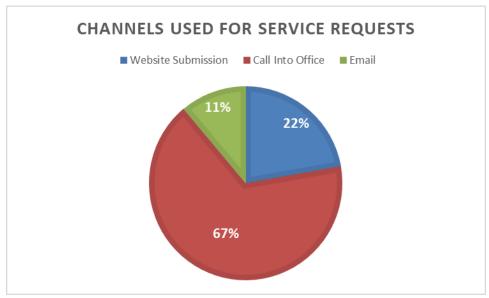
...



Top November 2022 Twitter Post: We had a busy October! We spoke with over 1,100 people in person about our work and how to decrease mosquitoes around where they live, work and play. If you would like our team of mosquito experts at your next event, give us a call at 510-783-7744 or email

Service Request Referral Summary for October





9 requests in total: 6 calls, 2 website requests



T: (510) 783-7744 F: (510) 783-3903

acmad@mosquitoes.org

Board of Trustees

President Subru Bhat **Union City** Vice-President Victor Aguilar San Leandro Secretary Cathy Roache **County at Large**

Tyler Savage Alameda Preston Jordan Albany P. Robert Beatty Berkeley Shawn Kumagai Dublin **Courtney Welch** Emeryville George Young Fremont Elisa Marquez Hayward Steve Cox Livermore Eric Hentschke Newark Jan O. Washburn

Oakland Hope Salzer Piedmont Julie Testa Pleasanton

Job Title Employee Years of Anniversary Date Service November 17th Neil Campbell **Vector Biologist** 19 Erick Gaona Mosquito Control Technician 3 November 19th

Staff Anniversary Recognitions:

ACMAD is pleased to recognize and thank the following

employees on their anniversaries in November.

California Arbovirus Surveillance Bulletin #34

Week 48 Friday, December 2, 2022



Humans

West Nile virus

A total of 17 human cases of West Nile virus (WNV) illness were reported this week from 6 counties: Fresno (8), Kern (3), Orange (1), Sacramento (3), Solano (1), and Stanislaus (1). In 2022, a total of 148 cases have been reported from 24 counties. Of the 148 cases, 115 (78%) had neuroinvasive illness and 12 (8%) were fatal. The median age of the cases was 60 years and 96 (65%) were male. The dates of symptom onset ranged from April 11 to November 2. In addition to the 148 WNV cases, 13 asymptomatic WNV-positive blood donors have been reported from 5 counties: Fresno (3), Kern (1), Los Angeles (7), Orange (1), and San Joaquin (1). At this time last year, 112 WNV cases had been reported from 27 counties.

St. Louis encephalitis virus

No new human cases of St. Louis encephalitis virus (SLEV) were reported this week. In 2022, 11 SLEV human cases have been reported from 6 counties: Fresno (1), Kern (3), Los Angeles (1), Sacramento (1), Stanislaus (1), and Tulare (4). At this time last year, 3 SLEV cases had been reported from 3 counties.

Dead Birds

One WNV positive dead bird was reported this week from Los Angeles County. In 2022, 186 WNV positive dead birds have been reported from 23 counties. At this time last year, 209 WNV positive dead birds had been reported from 19 counties.

Mosquito Pools

West Nile virus

No WNV positive mosquito pools were reported this week. In 2022, 3,165 WNV positive mosquito pools have been reported from 25 counties. At this time last year, 2,261 WNV positive pools had been reported from 25 counties.

St. Louis encephalitis virus

No SLEV positive mosquito pools were reported this week. In 2022, 153 SLEV positive mosquito pools from 10 counties have been reported: Fresno (14), Imperial (6), Kern (12), Kings (27), Los Angeles (1), Madera (18), Riverside (57), San Joaquin (1), Stanislaus (1), and Tulare (16). At this time last year, 45 SLEV positive pools had been reported from 8 counties.

Sentinel Chickens

No WNV positive sentinel chickens were reported this week. In 2022, 145 WNV positive chickens have been reported from 13 counties. At this time last year, 88 WNV positive chickens had been reported from 12 counties.

California Arbovirus Surveillance Bulletin #34

Week 48 Friday, December 2, 2022

2021 & 2022 YTD West Nile Virus Comparisons									
	2021	2022							
Total No. Dead Bird Reports	5,086	4,802							
No. Positive Counties	39	33							
No. Human Cases	112	148							
No. Positive Dead Birds / No. Tested	209 / 1,694	186 / 1,266							
No. Positive Mosquito Pools / No. Tested	2,261 / 38,024	3,165 / 40,446							
No. Seroconversions / No. Tested	88 / 5,823	145 / 5,229							

YTD WNV Activity by Element and County, 2022											
County	Humans	Horses	Dead Birds	Mosquito Pools	Sentinel Chickens						
Butte	3		2	39	27						
Colusa	1				3						
Contra Costa			1	2	5						
Fresno	22		2	296							
Glenn	1										
Imperial				1							
Kern	20	3		99							
Kings	7	1		105							
Lake			2	7	3						
Los Angeles	25	1	47	578	33						
Madera	3		2	132							
Merced	7		1	20	16						
Napa				1							
Nevada		1	1								
Orange	9		1	39							
Placer	2		5	89							
Riverside			5	125							
Sacramento	4	2	40	42	6						
San Bernardino			7	100							
San Joaquin	4	1	1	208							
San Luis Obispo		1									
San Mateo	1										
Santa Clara	1		26	23							
Shasta	1		1	39	3						
Solano	3		9	12							
Sonoma	1		1								
Stanislaus	15	1		70							
Sutter	1		4	31	16						
Tehama	3	2			6						
Tulare	10	3	2	1,030	10						
Ventura			1								
Yolo	3		24	65	4						
Yuba	1		1	12	13						
Totals	148	16	186	3,165	145						

California Arbovirus Surveillance Bulletin #34

Week 48 Friday, December 2, 2022

TESTING SUMMARIES

		WNV	SLEV	WEEV
Human Casas	Week	17	0	0
Human Cases	YTD	148	11	0

		Positive / Total Tested							
		WNV	SLEV	WEEV	СНІК	DENV	ZIKA		
Dead Birds	Week	1 / 4							
	YTD	186 / 1,266							
Chicken Sera	Week	0 / 75	0 / 75	0 / 75					
	YTD	145 / 5,229	0 / 5,229	0 / 5,229					
Mosquito Pools	Week	0 / 168	00 / 168	0 / 168	0 / 0	0 / 0	0 / 0		
	YTD	3,165 / 40,446	153 / 36,682	0 / 35,267	0 / 666	0 / 666	0 / 666		

POSITIVES

Dead Birds

County	Agency	City	Zip Code	Species	Date Reported	Virus
Los Angeles	Long Beach Department of Health	Long Beach	90814	American Crow	11/9/2022	WNV

California Arbovirus Surveillance Bulletin #34 Week 48 Friday, December 2, 2022

TEST PROTOCOLS

Humans:

Specimens are tested by local laboratories with an IgM or IgG immunofluorescent assay (IFA) and/or an IgM enzyme immunoassay (EIA). Specimens with inconclusive results are forwarded to the California Department of Public Health Viral and Rickettsial Disease Laboratory (VRDL) for further testing with a plaque reduction neutralization test (PRNT).

Dead Birds

Oral swab samples collected from bird carcasses are tested at the UC Davis Arbovirus Research and Training laboratory (DART) or at a local agency for West Nile virus by RT-qPCR.

Sentinel Chickens:

Dried blood spot samples from sentinel chickens are tested at the California Department of Public Health Vector-Borne Disease Laboratory for IgG antibodies to West Nile, St. Louis encephalitis, and western equine encephalomyelitis viruses by an EIA. Positive samples are confirmed by IFA, western-blot, or PRNT.

Mosquito Pools:

Mosquito pools are tested at DART or at a local agency for West Nile, western equine encephalomyelitis, and St. Louis encephalitis viral RNA using a multiplex RT-qPCR. Invasive *Aedes* mosquitoes (*Ae. aegypti* and *Ae. albopictus*) are also tested at DART for chikungunya, dengue, and Zika viral RNA by a separate RT-qPCR.

Website Information: For updated information on WNV in California, please visit the California WNV website, <u>https://westnile.ca.gov</u>, or the California Vector-Borne Disease Surveillance System website, <u>https://maps.vectorsurv.org</u>.

Prepared by the Vector-Borne Disease Section (Infectious Diseases Branch), California Department of Public Health, 850 Marina Bay Parkway, Richmond, CA 94804. Questions concerning this bulletin should be addressed to Hannah Romo: <u>Hannah.romo@cdph.ca.gov</u>